

LDC status



Inclusion:

2003

Reports and resolutions



Inclusion

CDP reports: 2003

ECSOSOC resolution: E/RES/2003/280 GA resolution: A/RES/58/112

Graduation

CDP reports: 2015, 2018, 2021, 2024

Impact assessment: 2018 Vulnerability profile: 2018

Country presentation: 2021 CDP EGM presentation

Country statement: 2018 CDP EGM statement, 2021 CDP Plenary statement, 2024 CDP

EGM statement

Key figures*

* Data from the 2021 triennial review

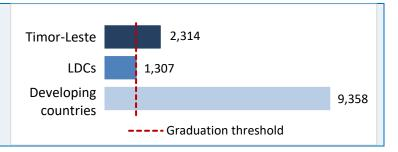
Gross national income (GNI) per capita*



Value \$2,314

Thresholds:

Inclusion: \$1,088 or below Graduation: \$1,306 or above



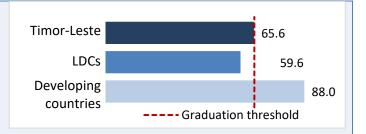
Human assets index (HAI)*



Value: 65.6

Thresholds

Inclusion: 60.0 or below Graduation: 66.0 or above



HAI indicators*

Under-five mortality rate

•

Value: 48.6 Index: 76.6

Source: UN IAG for Child Mortality Estimation

Prevalence of stunting



Value: 45.1 Index: 14.8

Source: UNICEF/WHO/World Bank Joint Child

Malnutrition Estimates

Maternal mortality rate



Value: 204 Index: 83.4

Source: UN IAG for Maternal Mortality

Lower secondary education completion rate



Value: 63.0 Index: 58.8 Source: UNESCO

Adult literacy rate



Value: 69.9 Index: 59.9 Source: UNESCO

Gender parity index for lower secondary education completion



Value: 1.2 Index: 100.0 Source: UNESCO


Economic and environmental vulnerability index (EVI)*



Value: 41.3

Thresholds

Inclusion: 36.0 or above Graduation: 32.0 or below



EVI indicators*

Share of agriculture, forestry and fishing in GDP



Value: 10.7 Index: 16.4

Source: UN/DESA, Statistics Division

Remoteness and landlockedness



Value: 63.7 Index: 67.1

Source: CDP Secretariat

Merchandise export concentration



Value: 7.6 Index: 60.6 Source: UNCTAD

Instability of exports of goods and services



Value: 57.0 Index: 100.0

Source: UN/DESA, Statistics Division

Share of population in low elevated coastal zones



Value: 3.0 Index: 8.5 Source: CIESIN

Share of population living in drylands



Value: 3.1 Index: 3.1

Source: CDP Secretariat

Instability of agricultural production



Value: 5.3 Index: 20.6 Source: FA0

Victims of disasters



Value: 1.08 Index: 53.9 Source: UNDRR